

DRINKING WATER ALERT!

IMPORTANT INFORMATION

Water Filter and Replacement Cartridge Distribution Program

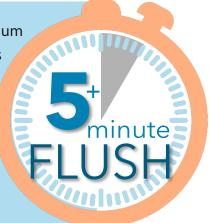
The City of Newark is distributing free NSF-certified faucet-mounted water filters, water filtering pitchers, and filter replacement cartridges to eligible residents in single and multi-family homes in order to reduce lead exposure. Filters that are properly installed and maintained are over 99% effective at reducing lead to below 10 parts per billion (ppb) when filtering follows flushing the tap for at least 5 minutes. Reference this flyer and the website: www.newarkleadserviceline.com/ filters, for best practices when using these devices in your home.

Visit the City's program website: www.newarkleadserviceline.com/filters

Run cold water for at least 5 minutes to flush out lead before using your water filter, and after an extended period of non-use of water.

- ► Change your faucet filter cartridge every 3 months, your pitcher cartridge every 2 months, or when the indicator light turns red for either type of filter.
- ► At each filter cartridge change, rinse filter with cold water before use.
- ▶ Remember to clean the faucet aerators/screens every 3-4 weeks.

For maximum effectiveness in removing lead, flush your line for a minimum of five minutes before using your water filter.



Preliminary testing results performed by the City, the New Jersey Department of Environmental Protection, and the U.S. Environmental Protection Agency showed that 97-99% of filters tested removed lead below 10 parts per billion. Tests showed properly installed and maintained PUR filters, distributed by the City, reduced lead to 10 ppb or below in 97.5% of filters and 99.5% of filters after flushing for 5 minutes.

FLUSHING + PROPER USE = 99.5% effective*

RESOURCES:

WWW: www.newarkleadserviceline.com/filters YouTube: type in "PUR water filter" in search bar for video instructions **Testing:** Residents can have their water tested at no charge by contacting the Department of Water and Sewer Utilities at (973) 733-6303 or emailing waterandsewer@ci.newark.nj.us to request an inspection.

INSTALL YOUR WATER FILTER

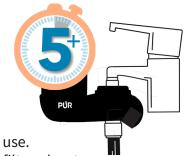
Watch the step-by-step instructional videos detailing installation, usage, and maintenance of your water faucet filter or water pitcher filter.

Visit: www.newarkleadserviceline.com/filters for easy-to-follow video installation instructions.



USING YOUR WATER FILTER

Faucet Filters. With filter in OFF position (lever up), run only COLD water through the faucet for at least 5 minutes in order to flush after water has not been run for several hours.

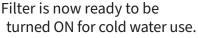


filter for more than 2 minutes at a time. Rest the filter for 18 minutes after 2 minutes of use.

If you have a service line that is

Do not run water through a faucet

If you have a service line that is over 75-feet, or a longer than typical yard in Newark, flush for at least 8 minutes.



Turn down the lever for filtered water.

Pitcher filters should only be used for a maximum of 2 gallons of water per day for up to a total of 40 gallons before filter cartridge replacement. Flush the faucet for at least 5 minutes prior to collecting water to flow through the pitcher filter.



MAINTAIN YOUR WATER FILTER

Follow the manufacturer's instructions included with your filter packaging. Instructional videos on changing your filter cartridge at: www.newarkleadserviceline.com/resources

FAUCETS

Twist off the top of your mount unit, drop your filter cartridge into the unit, replace the top cover, and rinse with cold water with the filter in the "on" position (lever down) for 5 minutes.

► Clean the faucet aerators/screens every 3-4 weeks.



Be sure to get your replacement cartridges through the Newark filter distribution program and to properly maintain and replace the filtration device in accordance with the manufacturer's recommendations and instructions. If you decide to purchase replacement cartridges on your own, make sure they are NSF 53 certified specifically to reduce lead.

PITCHERS

Soak new filter for 15 minutes. Flush for 10 seconds and drain. Install into pitcher shroud by turning clockwise to lock.







FILTER INDICATOR LIGHTS









Department of Water & Sewer Utilities B31F, 920 Broad Street, Newark, NJ 07102